2021 INSTRUCTIONAL ANNUAL PROGRAM PLANNING WORKSHEET

CURRENT YEAR: 2021 PROGRAM: GEOGRAPHY CLUSTER: AHMS

LAST YEAR CPPR COMPLETED: 2017 NEXT SCHEDULED CPPR: 2023? CURRENT DATE: 2/19/21

The Annual Program Planning Worksheet (APPW) is the process for:

- reviewing, analyzing and assessing programs on an annual basis
- documenting relevant program changes, trends, and plans for the upcoming year
- identifying program needs, if any, that will become part of the program's resource plan
- highlighting specific program accomplishments and updates since last year's APPW
- tracking progress on a Program Sustainability Plan if established previously

Note: Degrees and/or certificates for the *same* program *may be consolidated* into one APPW.

This APPW encompasses the following degrees and/or certificates: None

GENERAL PROGRAM UPDATE

Describe significant changes, if any, to program mission, purpose or direction. *If there are not any, indicate: NONE.*

None

PROGRAM SUSTAINABILITY PLAN UPDATE

Was a Program Sustainability Plan established in your program's most recent Comprehensive Program Plan and Review?

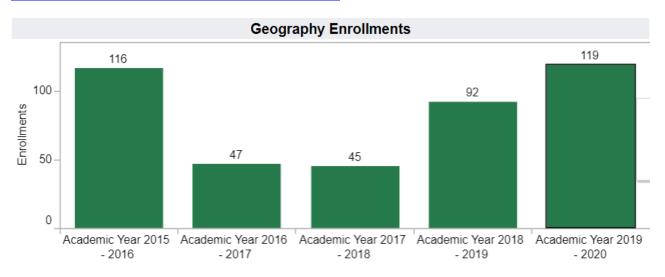
| Yes $\ \square$ If yes, please complete the Program Sustainability Plan Progress Report belo |)W |
|--|----|
| No⊠ If no, you do not need to complete a Progress Report. | |

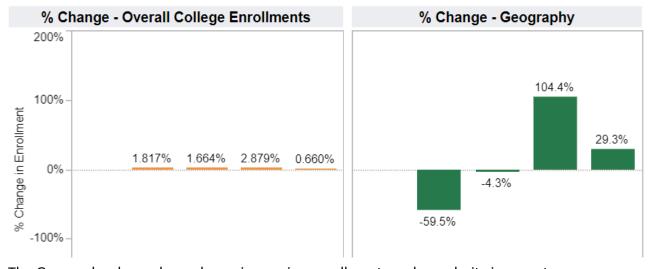
If you selected yes, please complete the Program Sustainability Plan Progress Report below after you complete the Data Analysis section. That data collection and analysis will help you to update, if necessary, your Program Sustainability Plan.

DATA ANALYSIS AND PROGRAM-SPECIFIC MEASUREMENTS

Your responses to the prompts for the data elements below should be for the entire program. If this APPW is for multiple degrees and/or certificates, then you MAY want to comment on each degree and/or certificate or discuss them holistically for the entire program being sure to highlight relevant trends for particular degrees and/or certificates if necessary. Responses in this document need only reference the most recent year's available data.

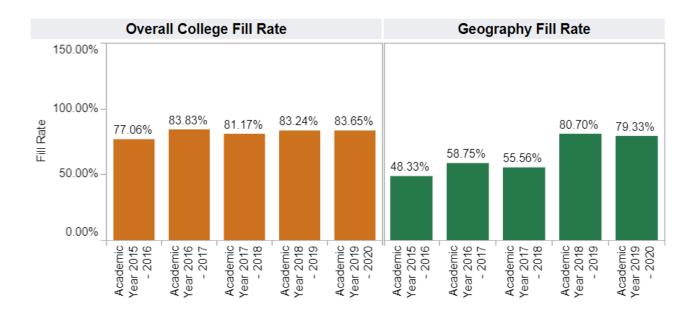
General Enrollment (Insert Aggregated Data Chart)





The Geography classes have shown increasing enrollments and popularity in recent years

General Student Demand (Fill Rate) (Insert Aggregated Data Chart)



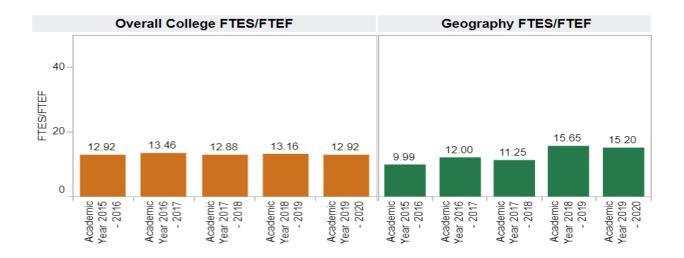
Fill Rate: The ratio of enrollments to class limits. Cross listed class limits are adjusted appropriately.

Also, courses with zero class limits are excluded from this measure.

Geography class fill rates have improved in the past few years.

General Efficiency (FTES/FTEF) (Insert Aggregated Data Chart)

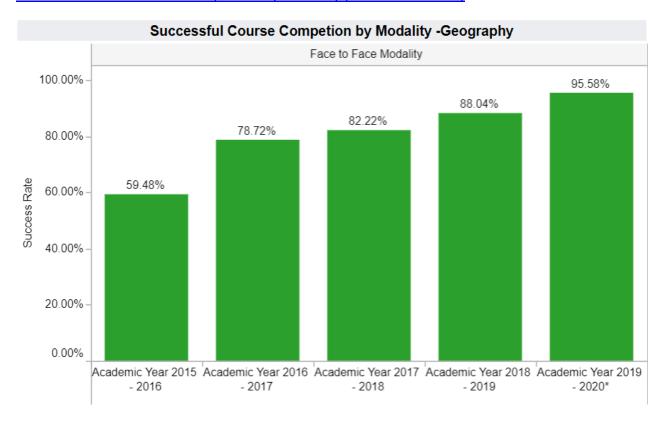
.



FTES/FTEF: The ratio of total FTES to Full-Time Equivalent Faculty (SXD4 Total-Hours/17.5)/XE03 FACULTY-ASSIGNMENT-FTE)

Geography efficiency is higher than the college averages and has increased in recent years.

<u>Student Success—Course Completion by Modality (Insert Data Chart)</u>



| Successful Course Competion by Modality Table - Geography | | | | | | |
|---|------------------------------|---------------------------------|---------------------------------|---------------------------------|---------------------------------|----------------------------------|
| | | Academic Year 2015 - 2016 | Academic Year 2016 - 2017 | Academic Year 2017 - 2018 | Academic Year 2018 - 2019 | Academic Year 2019 - 2020* |
| Face to Face Modality | Department Success Rate | 59.48% | 78.72% | 82.22% | 88.04% | 95.58% |
| | Total Department Enrollments | 116.0 | 47 N | 45.0 | 92.0 | 119 0 |

Course success rates are very high and now exceed the college averages

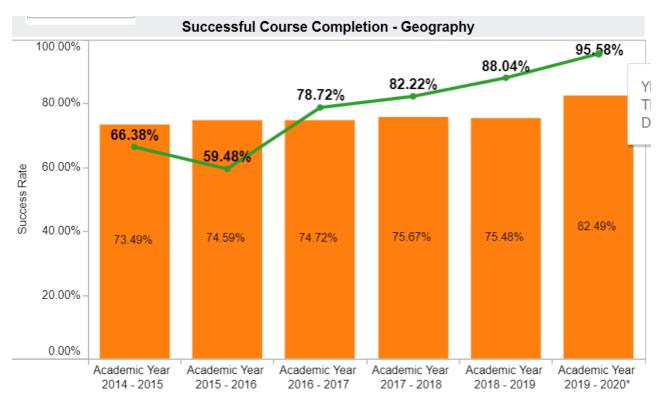
Student Success—Course Completion by Modality (Insert Data Chart)

No Success Rate data for DE modality

Degrees and Certificates Awarded (Insert Data Chart)

No Degrees and certificates awarded

<u>General Student Success – Course Completion (Insert Aggregated Data Chart)</u>



| Geography Success Rate Table | | | | | | |
|------------------------------|------------------------------|------------------------------|------------------------------|------------------------------|-------------------------------|--|
| | Academic Year 2015 - 2016 | Academic Year 2016 - 2017 | Academic Year 2017 - 2018 | Academic Year 2018 - 2019 | Academic Year 2019 - 2020* | |
| Department Success | 59.48% | 78.72% | 82.22% | 88.04% | 95.58% | |

Geography course completion is now higher than the college averages. Negative performance gaps for Geography classes are generally much smaller than those of the entire college and there are positive performance gaps for female, Hispanic, and DSPS students, but the data for these comparisons is based on only a few sections.

Review the <u>Disaggregated Student Success</u> charts; include any charts that you will reference. Describe any departmental or pedagogical outcomes that have occurred as a result of programmatic discussion regarding the data presented.

Provide and comment on any other data that is relevant to your program such as state or national certification/licensure exam results, employment data, etc. If necessary, describe origin and/or

⁶ San Luis Obispo County Community College District Instructional Annual Program Planning Worksheet Approved by Academic Senate April 28, 2017 Document to be Used for Submission Spring, March 1, 2021

NONE PROGRAM OUTCOMES ASSESSMENT CHECKLIST AND NARRATIVE **CHECKLIST:** \square SLO assessment cycle calendar is up to date. □ ⊠All courses scheduled for assessment have been assessed in eLumen. ☐ Program Sustainability Plan progress report completed (if applicable). **NARRATIVE:** Briefly describe program changes, if any, which have been implemented in the previous year as a direct result of the Program or Student Services Learning Outcomes Assessment. If no program changes have been made as results of Program or Student Services Learning Outcomes Assessment, indicate: NONE. PROGRAM PLANNING / FORECASTING FOR THE NEXT ACADEMIC YEAR Briefly describe any program plans for the upcoming academic year. These may include but are not limited to the following: (Note: you do not need to respond to each of the items below). If there are no forecasted plans for the program, for the upcoming year, indicate: NONE. A. New or modified plans for achieving program-learning outcomes B. Anticipated changes in curriculum, scheduling or delivery modality C. Levels, delivery or types of services D. Facilities changes E. Staffing projections

data collection methods used.

F. Other

Continue offering the three Geography courses each semester in rotation and if student demand increases, begin offering three sections per semester.

PROGRAM SUSTAINABILITY PLAN PROGRESS REPORT

This section only needs to be completed if a program has an existing Program Sustainability Plan. Indicate whether objectives established in your Program Sustainability Plan have been addressed or not, and if improvement targets have been met.

| | | | Has the |
|--------------------------------------|----------------------|------------------------|-------------|
| Area of Decline or | Identified Objective | Planning Steps | Improvement |
| Challenge | (Paste from PSP) | (Check all that apply) | Target Been |
| | | | Met? |
| | | ☐ Identified | |
| Enrollment | | ☐ Resources Allocated | Select one |
| | | ☐ Implemented | |
| Ct. dant Dancard | | ☐ Identified | |
| Student Demand | | ☐ Resources Allocated | Select one |
| (Fill Rate) | | ☐ Implemented | |
| Efficiency | | ☐ Identified | |
| Efficiency | | ☐ Resources Allocated | Select one |
| (FTES/FTEF) | | ☐ Implemented | |
| Ctudont Cusoss | | ☐ Identified | |
| Student Success – | | ☐ Resources Allocated | Select one |
| Course Completion | | ☐ Implemented | |
| Ctudont Cusoss | | ☐ Identified | |
| Student Success — Course Modality | | ☐ Resources Allocated | Select one |
| | | ☐ Implemented | |
| Degrees and | | ☐ Identified | |
| Certificates | | ☐ Resources Allocated | Select one |
| Awarded | | ☐ Implemented | |

If Program Sustainability Plan is still necessary, provide a brief description of how you plan to continue your PSP and update your PSP to remove any objectives that have been addressed and include any new objectives that are needed.