2022 INSTRUCTIONAL ANNUAL PROGRAM PLANNING WORKSHEET

CURRENT YEAR: 2022	PROGRAM: GLOBAL STUDIES		
CLUSTER: AHMS	LAST YEAR CPPR COMPLETED: NOT APPLICABL	.E	
NEXT SCHEDULED CPPR: NOT APPLICABLE			

CURRENT DATE: 3/2/2022

The Annual Program Planning Worksheet (APPW) is the process for:

- reviewing, analyzing and assessing programs on an annual basis
- documenting relevant program changes, trends, and plans for the upcoming year
- identifying program needs, if any, that will become part of the program's resource plan
- highlighting specific program accomplishments and updates since last year's APPW
- tracking progress on a Program Sustainability Plan if established previously

Note: Degrees and/or certificates for the *same* program *may be consolidated* into one APPW.

This APPW encompasses the following degrees and/or certificates:

Not Applicable

GENERAL PROGRAM UPDATE

Describe significant changes, if any, to program mission, purpose or direction. *If there are not any, indicate: NONE.*

Click here to enter text.

PROGRAM SUSTAINABILITY PLAN UPDATE

Was a Program Sustainability Plan established in your program's most recent Comprehensive Program Plan and Review?

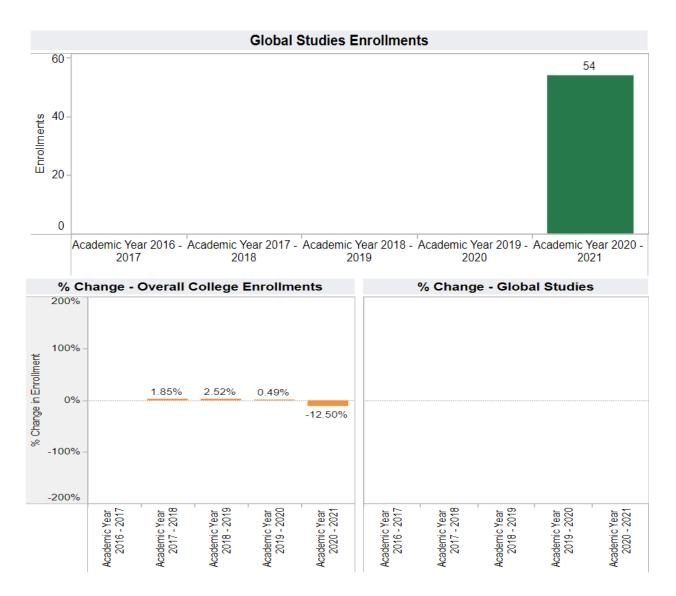
Yes \Box If yes, please complete the Program Sustainability Plan Progress Report below. No \boxtimes If no, you do not need to complete a Progress Report.

If you selected yes, please complete the Program Sustainability Plan Progress Report below after you complete the Data Analysis section. That data collection and analysis will help you to update, if necessary, your Program Sustainability Plan.

DATA ANALYSIS AND PROGRAM-SPECIFIC MEASUREMENTS

Your responses to the prompts for the data elements below should be for the entire program. If this APPW is for multiple degrees and/or certificates, then you MAY want to comment on each degree and/or certificate or discuss them holistically for the entire program being sure to highlight relevant trends for particular degrees and/or certificates if necessary. Responses in this document need only reference the most recent year's available data.

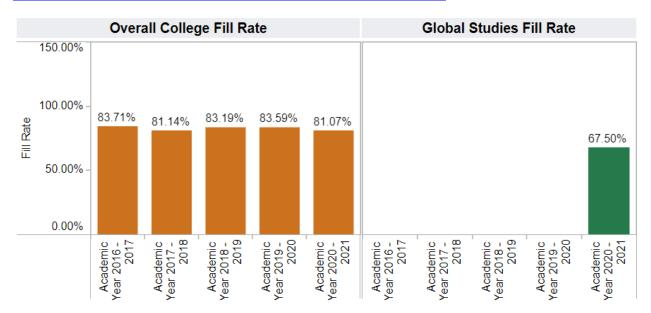
General Enrollment (Insert Aggregated Data Chart)



Enrollment: Duplicated count of students who completed greater than 0 units in positive attendance courses or were present on census for all other accounting methods.

The Global Studies Program is a new program with 2 courses, GLST 210 Introduction to Global Studies and GLST 220 Global Issues, which have only been offered the past year

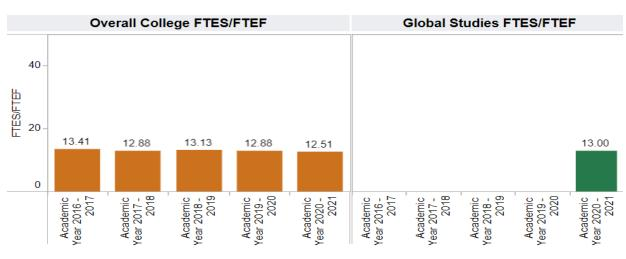
2 San Luis Obispo County Community College District Instructional Annual Program Planning Worksheet Approved by Academic Senate April 28, 2017 Document to be Used for Submission Spring, March 7, 2022



General Student Demand (Fill Rate) (Insert Aggregated Data Chart)

Fill Rate: The ratio of enrollments to class limits. Cross listed class limits are adjusted appropriately. Also, courses with zero class limits are excluded from this measure.

This was the fill rate for the first offering of GLST courses during the beginning of the COVID pandemic and without any promotion of the new Global Studies Program

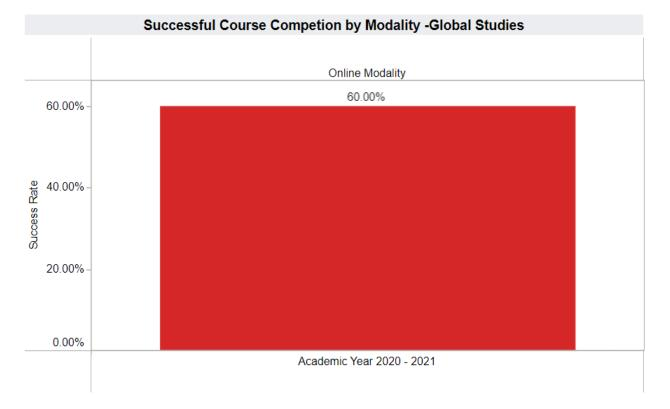


<u>General Efficiency (FTES/FTEF) (Insert Aggregated Data Chart)</u>

FTES/FTEF: The ratio of total FTES to Full-Time Equivalent Faculty (SXD4 Total-Hours/17.5)/XE03 FACULTY-ASSIGNMENT-FTE)

The initial efficiency of the GLST courses was 13.0 which is higher than the average College

efficiency and would suggest that the efficiency of the GLST Program will offset the many low efficiency programs of the College.



Student Success—Course Completion by Modality (Insert Data Chart)

Successful Course Competion by Modality Table - Global Studies

		Academic Year 2020 - 2021
Online Modality	Department Success Rate	60.00%
	Total Department Enrollments	55.00

The success rate of GLST is slightly lower than the college average but this comparison is also an artifact of the COVID shift to remote learning.

<u>General Student Success – Course Completion (Insert Aggregated Data Chart)</u>

Review the <u>Disaggregated Student Success</u> charts; include any charts that you will reference. Describe any departmental or pedagogical outcomes that have occurred as a result of programmatic discussion regarding the data presented.

With only one semester of each of the two classes, there would be no meaningful analysis of this data due to small sample size.

OTHER RELEVANT PROGRAM DATA (OPTIONAL)

Provide and comment on any other data that is relevant to your program such as state or national certification/licensure exam results, employment data, etc. If necessary, describe origin and/or data collection methods used.

Not applicable

PROGRAM OUTCOMES ASSESSMENT CHECKLIST AND NARRATIVE

CHECKLIST:

- SLO assessment cycle calendar is up to date.
- All courses scheduled for assessment have been assessed in eLumen.
- □ Program Sustainability Plan progress report completed (if applicable).

NARRATIVE:

Briefly describe program changes, if any, which have been implemented in the previous year as a direct result of the Program or Student Services Learning Outcomes Assessment. *If no program changes have been made as results of Program or Student Services Learning Outcomes Assessment, indicate:* **NONE.**

PROGRAM PLANNING / FORECASTING FOR THE NEXT ACADEMIC YEAR

Briefly describe any program plans for the upcoming academic year. These may include but are not limited to the following: (*Note: you do not need to respond to each of the items below*). *If there are no forecasted plans for the program, for the upcoming year, indicate: NONE.*

- A. New or modified plans for achieving program-learning outcomes
- B. Anticipated changes in curriculum, scheduling or delivery modality
- C. Levels, delivery or types of services
- D. Facilities changes
- E. Staffing projections
- F. Other

The courses will continue to be offered each semester with efforts to promote the Program as we transition from COVID restrictions. There will also be development of a new course, Global Comparative Ethnicity, that would examine ethnicity, ethnogenisis, and the ways that ethnicity defines and affects different human groups throughout the world.

PROGRAM SUSTAINABILITY PLAN PROGRESS REPORT

This section only needs to be completed if a program has an existing Program Sustainability Plan. Indicate whether objectives established in your Program Sustainability Plan have been addressed or not, and if improvement targets have been met.

			Has the
Area of Decline or	Identified Objective	Planning Steps	Improvement
Challenge	(Paste from PSP)	(Check all that apply)	Target Been
			Met?
Enrollment		\Box Identified	
		□ Resources Allocated	Select one
		Implemented	
Student Demand (Fill Rate)		Identified	
		□ Resources Allocated	Select one
		\Box Implemented	
Efficiency (FTES/FTEF)		Identified	
		□ Resources Allocated	Select one
		\Box Implemented	
Student Success – Course Completion		Identified	
		□ Resources Allocated	Select one
		\Box Implemented	
Student Success — Course Modality		Identified	
		□ Resources Allocated	Select one
		\Box Implemented	
Degrees and		□ Identified	
Certificates		□ Resources Allocated	Select one
Awarded		\Box Implemented	

If Program Sustainability Plan is still necessary, provide a brief description of how you plan to continue your PSP and update your PSP to remove any objectives that have been addressed and include any new objectives that are needed.