2022 INSTRUCTIONAL ANNUAL PROGRAM PLANNING WORKSHEET

CURRENT YEAR: 2021 TO 2022 PROGRAM: WELDING TECHNOLOGY

CLUSTER: WORK FORCE ECONOMIC DEVELOPMENT LAST YEAR CPPR COMPLETED: 2020-21

NEXT SCHEDULED CPPR: 2023 CURRENT DATE: 3/2/2022

The Annual Program Planning Worksheet (APPW) is the process for:

- reviewing, analyzing and assessing programs on an annual basis
- documenting relevant program changes, trends, and plans for the upcoming year
- identifying program needs, if any, that will become part of the program's resource plan
- highlighting specific program accomplishments and updates since last year's APPW
- tracking progress on a Program Sustainability Plan if established previously

Note: Degrees and/or certificates for the *same* program *may be consolidated* into one APPW.

This APPW encompasses the following degrees and/or certificates:

AS degree in Welding Technology, CA of Achievement in Welding Technology, Certificate of Specialization (CS) in Welding Technology

GENERAL PROGRAM UPDATE

Describe significant changes, if any, to program mission, purpose or direction. *If there are not any, indicate: NONE.*

NONE

PROGRAM SUSTAINABILITY PLAN UPDATE

Was a Program Sustainability Plan established in your program's most recent Comprehensive Program Plan and Review?

Yes	$\hfill\square$ If yes, please complete the Program Sustainability Plan Progress Report below
No	☐ If no, you do not need to complete a Progress Report.

If you selected yes, please complete the Program Sustainability Plan Progress Report below after you complete the Data Analysis section. That data collection and analysis will help you to update, if necessary, your Program Sustainability Plan.

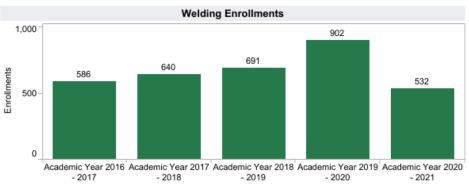
DATA ANALYSIS AND PROGRAM-SPECIFIC MEASUREMENTS

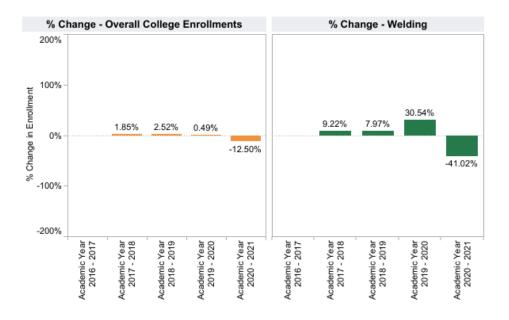
Your responses to the prompts for the data elements below should be for the entire program. If this APPW is for multiple degrees and/or certificates, then you MAY want to comment on each degree and/or certificate or discuss them holistically for the entire program being sure to highlight relevant trends for particular degrees and/or certificates if necessary. Responses in this document need only reference the most recent year's available data.

General Enrollment (Insert Aggregated Data Chart)

SLOCCCD Program Review Data - Enrollment

Department: Course: Dual Enrollment: Prison:
Welding All All All



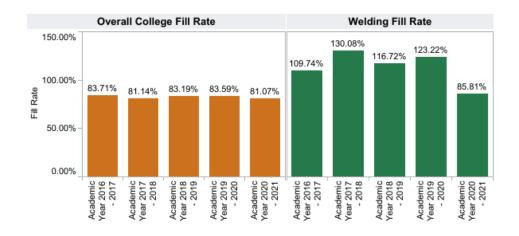


Enrollment: Duplicated count of students who completed greater than 0 units in positive attendance courses or were present on census for all other accounting methods.

Low enrollment due to Covid 19 and loss of Face to Face contact and limited lab exposure

2 San Luis Obispo County Community College District Instructional Annual Program Planning Worksheet Approved by Academic Senate April 28, 2017 Document to be Used for Submission Spring, March 7, 2022

SLOCCCD Program Review Data - Student Demand (Fill Rate) Department: Course: Dual Enrollment: Prison Welding All All All

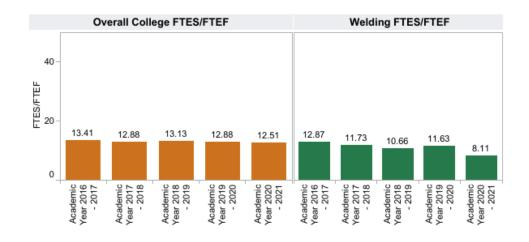


Fill Rate: The ratio of enrollments to class limits. Cross listed class limits are adjusted appropriately.

Also, courses with zero class limits are excluded from this measure.

Fill rate above general enrollment but lack of Face to Face lectures student had difficulty on Zoom lectures and testing on line.





FTES/FTEF: The ratio of total FTES to Full-Time Equivalent Faculty (SXD4 Total-Hours/17.5)/XE03 FACULTY-ASSIGNMENT-FTE)

The efficiency has been lowered to 8.11 % due to lower enrollment and fill rates related to Covid

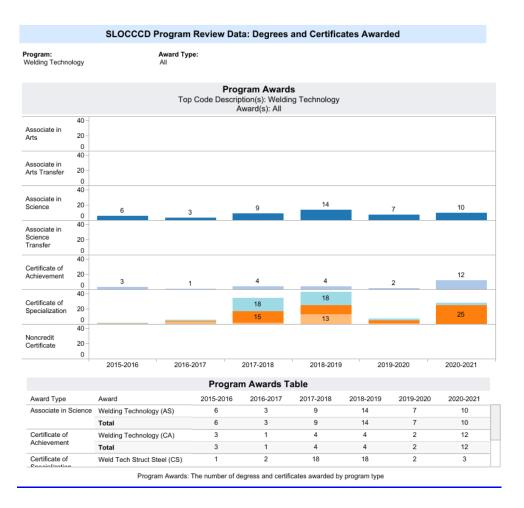
³ San Luis Obispo County Community College District Instructional Annual Program Planning Worksheet Approved by Academic Senate April 28, 2017 Document to be Used for Submission Spring, March 7, 2022





Successful Course Competion by Modality Table - Welding							
		Academic Year 2015 - 2016	Academic Year 2016 - 2017	Academic Year 2017 - 2018	Academic Year 2018 - 2019	Academic Year 2019 - 2020*	Academic Year 2020 - 2021
Face to Face	Department Success Rate	78.36%	77.78%	77.19%	80.10%	84.63%	81.90%
Modality	Total Department Enrollm	513.0	586.0	640.0	605.0	665.0	317.0
Online	Department Success Rate						88.64%
Modality	Total Department Enrollm						44.0

Face to Face Modality has reminded relatively the same for the past 3 years and the increase in online Modality is a result of our Zoom lectures



Over the past 4 years, the welding program has been strengthening in both certificates and awarded degrees



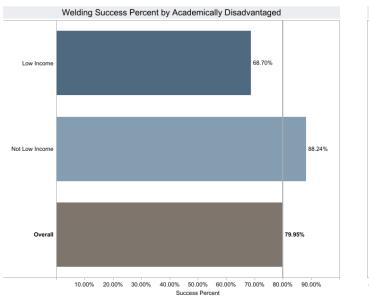


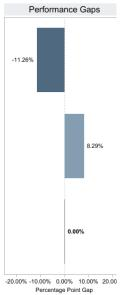
Welding Success Rate Table						
	Academic Year 2015 - 2016	Academic Year 2016 - 2017	Academic Year 2017 - 2018	Academic Year 2018 - 2019	Academic Year 2019 - 2020*	Academic Year 2020 - 2021
Department Success	78.36%	77.78%	77.19%	80.10%	84.63%	82.73%
Total Enrollments	513	586	640	605	665	361

The success rate is consistent with the schools wide trend over the past 5 years



Successful Course Completion by Student Subpopulation





Note: Successful Course Completion is the ratio of enrollments resulting in a final grade of A, A-, B+, B, B-, C+, C, CR or P to all valid grades.

Disaggregated Student Success No comments at this time

OTHER RELEVANT PROGRAM DATA (OPTIONAL)

Provide and comment on any other data that is relevant to your program such as state or national certification/licensure exam results, employment data, etc. If necessary, describe origin and/or data collection methods used.

PROGRAM OUTCOMES ASSESSMENT CHECKLIST AND NARRATIVE

CHECKLIST:

SLO assessment cycle calendar is up to d

- ☐ All courses scheduled for assessment have been assessed in eLumen.
- ☐ Program Sustainability Plan progress report completed (if applicable).

NARRATIVE: NONE NOTED

PROGRAM PLANNING / FORECASTING FOR THE NEXT ACADEMIC YEAR

Briefly describe any program plans for the upcoming academic year. These may include but are not limited to the following: (Note: you do not need to respond to each of the items below). If there are no forecasted plans for the program, for the upcoming year, indicate: NONE.

- A. New or modified plans for achieving program-learning outcomes None noted
- B. Anticipated changes in curriculum, scheduling or delivery modality None noted
- C. Levels, delivery or types of services None noted
- D. Facilities changes None noted
- E. Staffing projections Open employment for new part time instructors, in need of a Certified Welding Inspector or a Certified Welding Educator to assist in providing AWS welding certifications
- F. Other

PROGRAM SUSTAINABILITY PLAN PROGRESS REPORT

This section only needs to be completed if a program has an existing Program Sustainability Plan. Indicate whether objectives established in your Program Sustainability Plan have been addressed or not, and if improvement targets have been met.

Area of Decline or Challenge	Identified Objective (Paste from PSP)	Planning Steps (Check all that apply)	Has the Improvement Target Been Met?
Enrollment		☐ Identified☐ Resources Allocated☐ Implemented	Select one
Student Demand (Fill Rate)		☐ Identified☐ Resources Allocated☐ Implemented	Select one
Efficiency (FTES/FTEF)		☐ Identified ☐ Resources Allocated ☐ Implemented	Select one
Student Success – Course Completion		☐ Identified ☐ Resources Allocated ☐ Implemented	Select one
Student Success — Course Modality		☐ Identified ☐ Resources Allocated ☐ Implemented	Select one
Degrees and Certificates Awarded		☐ Identified☐ Resources Allocated☐ Implemented	Select one

If Program Sustainability Plan is still necessary, provide a brief description of how you plan to continue your PSP and update your PSP to remove any objectives that have been addressed and include any new objectives that are needed.